FANUC Robot M-11A



FEATURES

FANUC Robot M-1 $\dot{\imath}$ A is a light weight and compact high speed assembly robot.

- Light weight and compact mechanical unit enables to install to narrow space. Free angle installation is also acceptable.
- Provide variety on degree of freedom at wrist and operating area to meet different application request.
 - Robot total 6 axes
 3 axes in wrist, the flexible wrist motion is suitable for assembling.
 - Robot total 4 axes Single axis in wrist, high speed 3000deg/s wrist is suitable for picking.
 - Robot total 3 axes
 Total 3 axes and 1kg payload robot, this model is suitable
 for high speed picking of plenty work pieces on the con veyer.
 - Long arm type
 Covers more wider operating area with longer arm.
- Unique parallel link mechanism enables quick motion.
- Selectable installation type of no stand, desktop stand and ceiling mount. It makes easy integration into a machine.
- A camera for iRVision (integrated vision) can be integrated in the mechanical unit.

Application Examples



Key board assembling

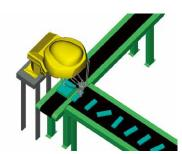


Screwing

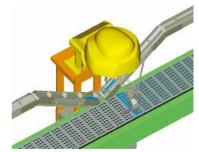




Circuit board insert



Contact lens product packaging

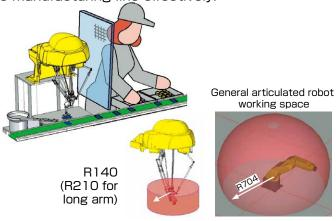


Set lens on the LED illuminator

Compact, Flexibility, High speed and Intelligence

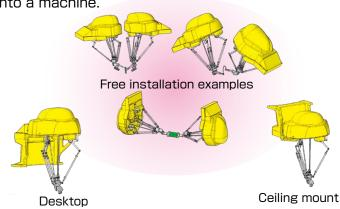
Space saving

Work envelope is closed around operation object so that the total installation space can be minimized. It enables to place the robot and the worker along the manufacturing line effectively.




Free installation

The stand is selectable and reversible, and the robot installation direction can also be free. Therefore, it increases flexibility for the robot integration into a machine.



Complex assembling

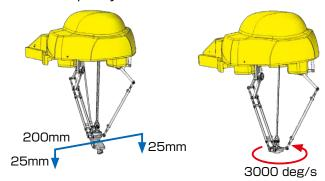
The new six axes parallel link configuration enables complex assembling application.



Circuit board insert Telephone assembling

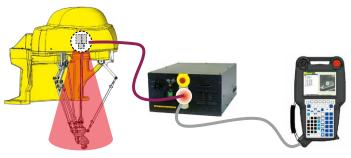
High speed motion

The high speed motion increases productivity. 25-200-25mm pick and place motion time is 0.3 sec. The rotation axis of four axes type rotates 3000deg/s. It makes to change the work pieces direction quickly.



Integrated Vision

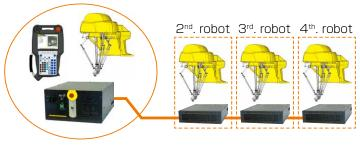
A camera for iRVision (integrated vision) can be integrated in the mechanical unit.(option) Integrated hardware realizes high reliable image processing. Tight integration between vision and robot functions enables advanced robot control.



Multi-arm control

The controller can control maximum four robots. Additional robots configuration is very simple, such as mechanical unit and amplifier box combination.

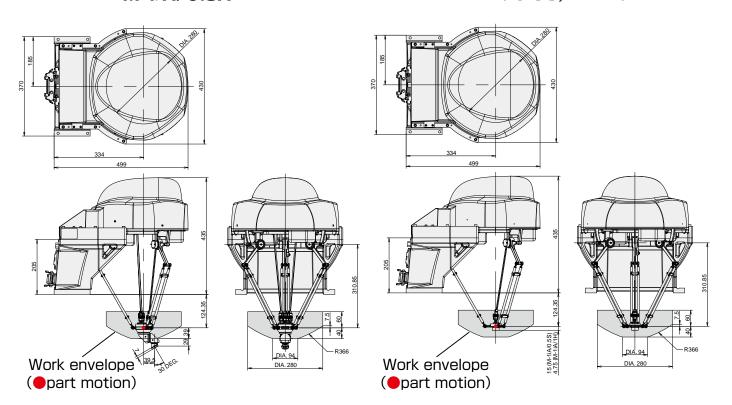
Base robot configuration



Operating space

M-1iA/O.5A

M-1iA/0.5S, M-1iA/1H



Specifications

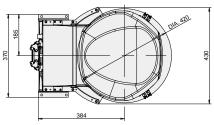
Model		M-1 <i>i</i> A/0.5A	M-1 i A/0.5S	M-1 <i>i</i> A/1H			
Туре		Parallel link mechanism					
Controlled axes		6 axes (J1,J2,J3,J4,J5,J6)	4 axes (J1,J2,J3,J4)	3 axes (J1,J2,J3)			
Installation		Floor, angle and ceiling mount	Floor and ceiling mount	Floor and ceiling mount			
Motion range (Maximum speed) Note 1)	J1-J3	Diameter 280 mm, height 100 mm					
	J4	720° (1440°/s) 12.57 rad (25.13 rad/s) 720° (3000°/s) 12.57 rad (52.34 rad/s) -					
	J5	300° (1440°/s) 5.24 rad (25.13 rad/s)	-	_			
	J6	720° (1440°/s) 12.57 rad (25.13 rad/s)	-	_			
Max.payload at wrist		0.5 kg (1 kg with an option) 1 kg					
Repeatability Note 2)		±0.02 mm					
Drive method		Electric servo drive by AC servo motor					
Mass Note 3)		17 kg	14 kg	12 kg			
Installation environment		Ambient temperature: 0 to 45°C Ambient humidity Normally: 75%RH or less (No dew, nor frost allowed) Short term: Max. 95%RH or less (within one month) Vibration: 4.9m/s² (0.5G) or less					

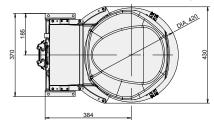
Note 1) During short distance motions, the axis speed may not reach the maximum value stated. Note 2) Compliant with ISO9283. Note 3) In case of "No stand"

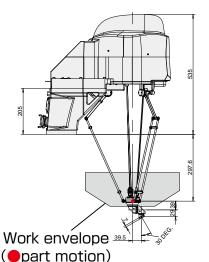
Operating space

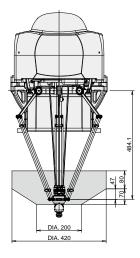


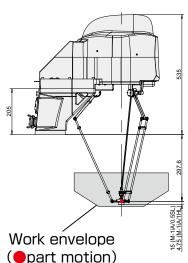
M-1iA/0.5SL, M-1iA/1HL

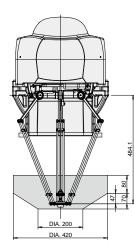












Specifications

Model		M-1 i A/0.5AL	M-1 <i>i</i> A/0.5SL	M-1 <i>i</i> A/1HL		
Type		Parallel link mechanism				
Controlled axes		6 axes (J1,J2,J3,J4,J5,J6)	4 axes (J1,J2,J3,J4)	3 axes (J1,J2,J3)		
Installation		Floor, angle and ceiling mount	Floor and ceiling mount	Floor and ceiling mount		
Motion range (Maximum speed) Note 1)	J1-J3	Diameter 420 mm, height 150 mm				
	J4	720° (1440°/s) 12.57 rad (25.13 rad/s)	720° (3000°/s) 12.57 rad (52.34 rad/s)	_		
	J5	300° (1440°/s) 5.24 rad (25.13 rad/s)	-	_		
	J6	720° (1440°/s) 12.57 rad (25.13 rad/s)	_	_		
Max.payload at wrist		0.5 kg (1 kg with an option)				
Repeatability Note 2)		±0.02 mm				
Drive method		Electric servo drive by AC servo motor				
Mass Note 3)		20 kg	17 kg	15 kg		
Installation environment		Ambient temperature: 0 to 45°C Ambient humidity Normally: 75%RH or less (No dew, nor frost allowed) Short term: Max. 95%RH or less (within one month) Vibration: 4.9m/s² (0.5G) or less				

Note 1) During short distance motions, the axis speed may not reach the maximum value stated.

Note 2) Compliant with ISO9283.

Note 3) In case of "No stand

CORPORATION • Headquarters Oshino-mura, Yamanashi 401-0597, Japan Phone: 81-555-84-5555 Fax: 81-555-84-5512 http://www.fanuc.co.jp

 Overseas Affiliated Companies ● Overseas Affiliated Companies FANUC America Corporation FANUC Europe Corporation, S.A. SHANGHAI-FANUC Robotics CO., LTD. KOREA FANUC CORPORATION TAIWAN FANUC CORPORATION FANUC INDIA PRIVATE LIMITED FANUC SINGAPORE PTE. LTD. FANUC THAI LIMITED FANUC THAI LIMITED FANUC THAI LIMITED FANUC THAI LIMITED FANUC MECHATRONICS (MALAYSIA) SDN. BHD.

PT. FANUC INDONESIA FANUC OCEANIA PTY. LIMITED FANUC SOUTH AFRICA (PROPRIETARY) LIMITED

3900 West Hamlin Road, Rochester Hills, MI 48309-3253, U.S.A. Zone Industrielle, L-6468 Echternach, Grand-Duché de Luxembourg No. 1500 Fulian Road, Baoshan Area, Shanghai, China

No. 1500 Fulian Road, Baoshan Area, Shanghai, China
101, Wanam-ro(st), Seongsangu, Changwon-si, Gyeongsangnam-do, 642-290 Republic of Korea
No. 10, 16th Road, Taichung Industrial Park, Taichung, Taiwan
41-A, Electronics City, Bangalore, 560 100, India
No. 1 Teban Gardens Crescent, Singapore 608919, Singapore
1301 Pattanakarn Road, Kwaeng Suanluang, Khet Suanluang, Bangkok 10250 Thailand
No.32, Jalan Pengacara U1/48, Temasya Industrial Park, Section U1, Glenmarie,
40150 Shah Alam, Selangor Darul Ehsan, Malaysia
JL, Boulevard Bukit Gading Raya Blok R, Jakarta 14240 Indonesia
10 Healey Circuit, Huntingwood, NSW 2148, Australia
17 Loper Ave. Aeroport Industrial Ests, Spartan Ext. 2 P.O.Box 219, Isando 1600, Republic of South Africa

Phone: 1-248-377-7000 Phone: 352-727777-1 Phone: 86-21-5032-7700 Phone: 82-55-278-1200 Phone: 886-4-2359-0522 Phone: 91-80-2852-0057 Phone: 66-2-714-6111

Phone: 60-3-7628-0110 Fax: 60-3-7628-0220 Phone: 62-21-4584-7285 Fax: 62-21-4584-7288 Phone: 61-2-8822-4600 Fax: 61-2-8822-4666 Fax: 27-11-392-3615

Fax: 1-855-774-7051 Fax: 352-727777-403 Fax: 86-21-5032-7711 Fax: 82-55-284-9826 Fax: 886-4-2359-0771 Fax: 91-80-2852-0051 Fax: 65-6566-5937 Fax: 66-2-714-6120

All specifications are subject to change without notice.

No part of this catalog may be reproduced in any form.

The products in this catalog are controlled based on Japan's "Foreign Exchange and Foreign Trade Law". The export from Japan may be subject to an export license by the government of Japan. Further, re-export to another country may be subject to the license of the government of the country from where the product is re-exported. Furthermore, the product may also be controlled by re-export regulations of the United States government. Should you wish to export or re-export these products, please contact FANUC for advice.